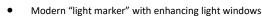
522 Wet Loc Window Box

 Catalog Number
 MODEL
 WATTS
 FINISH
 OPTION(S)

 Example: 522-1LED14-BRZ-30K
 522

 Features:



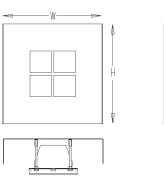
- Colored lens available
- Fully enclosed and gasketed fixture
- No visible fasteners
- All lens mechanically attached for long life retention

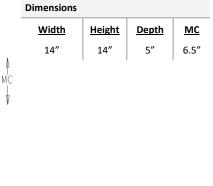
Project:

Location:

- Standard 0-10V dimming driver. 120-277V MVOLT
- Listed and approved for wet locations
- Manufactured in the USA

Providing light both upwards and downwards, this appealing fixture significantly highlights a building's architecture at night and during the daylight hours.





A 4" octagonal junction box should be used for installation MC = Mounting Center, located at center of fixture unless noted otherwise

Ordering Information/Options

<u></u>								
Model	Watts	Watts			Finishes		Options	
522	1LED9	1100 Lumens		WHT	White	ТР	Tamperproof Nuts	
	1LED14	1550 Lumens	MVOLT	BLK	Black	LBLUE	Blue Lens	
	1LED19	2000 Lumens		SAL	Silver	LGREEN	Green Lens	
	1LED23	2500 Lumens		BRZ	Bronze	LRED	Red Lens	
		1				1WIN	One 8" window	

MOD18

30K

35K

40K

IEM

18"x18" fixture

3000 Kelvin Temperature

3500 Kelvin Temperature

4000 Kelvin Temperature

Integral Emergency Pack



PHONE: 509.924.0243

www.indessa.com



Indessa Lighting reserves the right to make design revisions without prior notice.